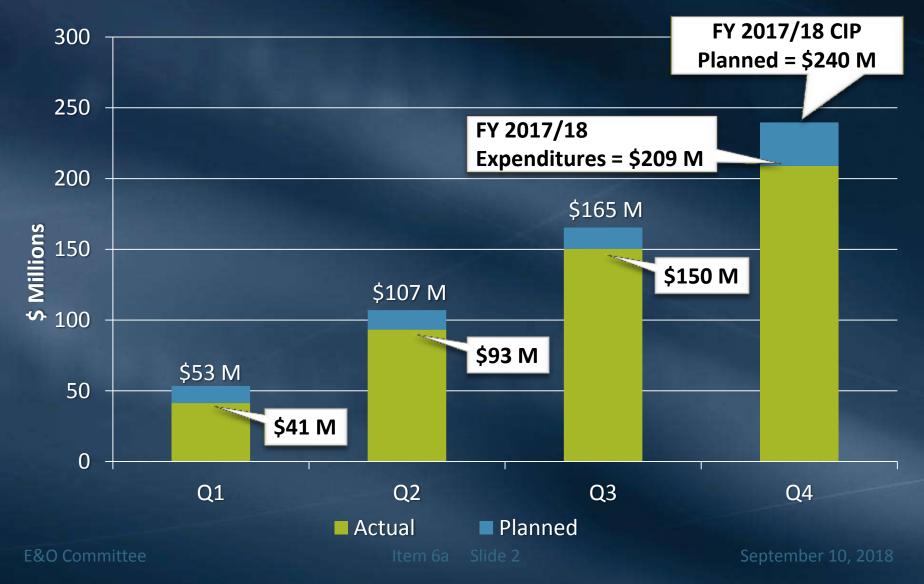


# Capital Investment Plan Quarterly Report Through June 2018

Engineering & Operations Committee Item 6a September 10, 2018

# FY 2017/18 Capital Investment Plan Overall Performance Summary



## FY 2017/18 Capital Investment Plan 4<sup>th</sup> Quarter Performance by Program



## FY 2017/18 Capital Investment Plan 4<sup>th</sup> Quarter Summary


- 11 Board actions appropriated \$47 M
- 4 construction contracts awarded \$11 M total
- 1 procurement contract awarded \$12 M total
- 4 contracts completed
- Contracts current underway
  - 32 construction
  - 16 procurement
  - Total contract value \$209 M

### FY 2017/18 Top 10 Projects

Project	2017/18 Planned	2017/18 Spent
Second Lower Feeder PCCP Rehabilitation	\$ 21.8 M	\$ 39.9M
Headquarters Building Seismic Upgrades	14.1 M	3.0 M
Jensen Electrical Upgrades	9.2 M	6.4 M 17.1 M
Palos Verdes Reservoir Rehabilitation	8.3 M	
Orange County Service Center	7.3 M	0.9 M
Wadsworth PP Control & Protection Upgrades	7.1 M	7.7 M
Advanced Water Purification Demo Plant	6.8 M	6.1 M
CRA Switch House Seismic Upgrades	6.3 M	5.9 M
Greg Avenue Pump Station Improvements	5.4 M	1.2 M
CRA Pump Plant Sump Rehabilitation 5.1 M		0.7 M
TOTAL	\$ 91.4 M	\$ 88.9 M

**E&O** Committee

#### Second Lower Feeder PCCP Rehab.



- Expenditures for 2017/18:
  - Planned = \$21.8 M
  - Actual = \$39.9 M
- Reach 1 construction is 99% complete
- Reach 4 construction contract award planned October 2018

# Headquarters Building Seismic Upgrades



- Expenditures for 2017/18:
  - Planned = \$14.1 M
  - Actual = \$3.0 M

Contract award planned November 2018

### Jensen Electrical Upgrades



- Expenditures for 2017/18:
  - Planned = \$9.2 M
  - $\circ$  Actual = \$6.4 M
- Stage 1 construction completed in July 2018
- Stage 2 final design is 90% complete

#### Palos Verdes Reservoir Rehabilitation



- Expenditures for 2017/18
  - Planned = \$8.3 M
  - Actual = \$17.1 M

Construction is 88% complete

## Orange County Service Center



- Expenditures for 2017/18
  - Planned = \$7.3 M
  - $\circ$  Actual = \$0.9 M


Construction is 13% complete

# Wadsworth Pumping Plant Control & Protection Upgrades



- Expenditures for 2017/18:
  - Planned = \$7.1 M
  - $\circ$  Actual = \$7.7 M
- Construction is 33% complete

# Advanced Water Purification Demonstration Plant



- Expenditures for 2017/18:
  - Planned = \$6.8 M
  - $\circ$  Actual = \$6.1 M

Construction is 60% complete

## CRA Switch House Seismic Upgrades




- Expenditures for 2017/18:
  - Planned = \$6.3 M
  - Actual = \$5.9 M

Construction is 96% complete

RO Committee September 10, 2018


## Greg Avenue Pump Station Improvements



- Expenditures for 2017/18:
  - Planned = \$5.4 M
  - Actual = \$1.2 M

Contract award planned December 2018

# CRA Pump Plant Sump Rehabilitation



- Expenditures for 2017/18:
  - Planned = \$5.1 M
  - Actual = \$0.7 M

Contract award: December 2018

### Minor Capital Projects

Fiscal Year Appropriation	2012/13 2013/14	2014/15 2015/16	2016/17 2017/18
Amount Appropriated	\$10 M	\$8 M	\$10 M
# of Projects	45	36	48
# of Projects Complete Through June 2018	45	20	5
% of Work Complete	100%	90%	54%
Expenditures Through June 2018	\$8.5 M	\$6.1 M	\$4.1 M

No project exceeds 3 years in duration

E&O Committee September 10, 2018

