

Conservation Program Update

Water Planning and Stewardship Committee Item 6b September 21, 2015

Conservation Budget

| | Paid* FY 14/15 – 15/16 | Approved* | Outstanding Requests* |
|---------------|----------------------------------|-----------|--------------------------|
| Devices | \$38.3M | \$29.5M | N/A |
| Member Agency | \$33.7M | \$28.2M | N/A |
| Turf Removal | \$95.3M | \$134.3M | \$44.7M |
| Other | \$5.9M | \$1.0M | N/A |
| TOTAL | \$173.2M | \$193M | \$44.7M |

*As of September 14, 2015

Approved:

Applications and member agency requests approved to proceed

Outstanding Requests: Applications requesting funds submitted by customers

WP&S Committee

Item 6b

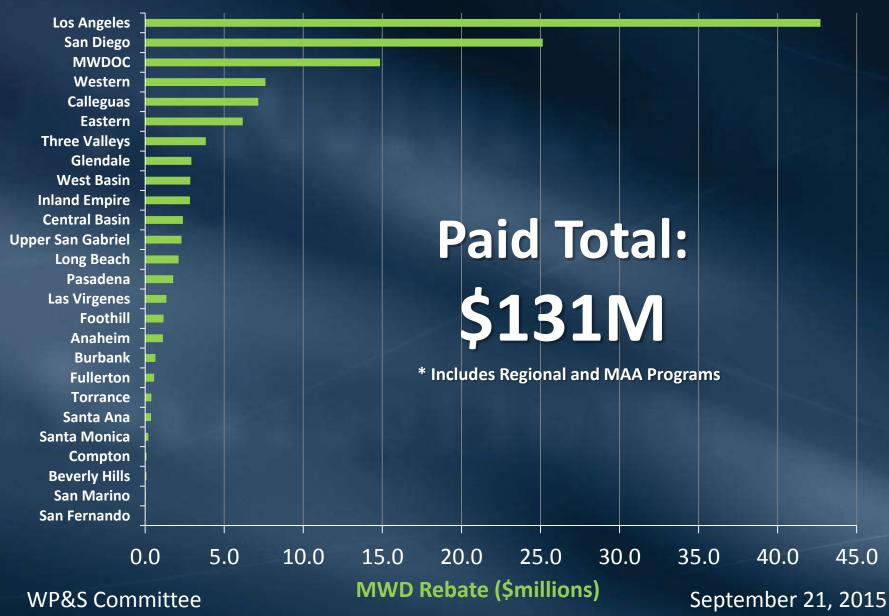
Waiting List for Turf



Follow-up on Director Requests

FY 14/15 Recap

Paid Rebates FY 14/15



FY 13/14 vs FY 14/15

\$131M



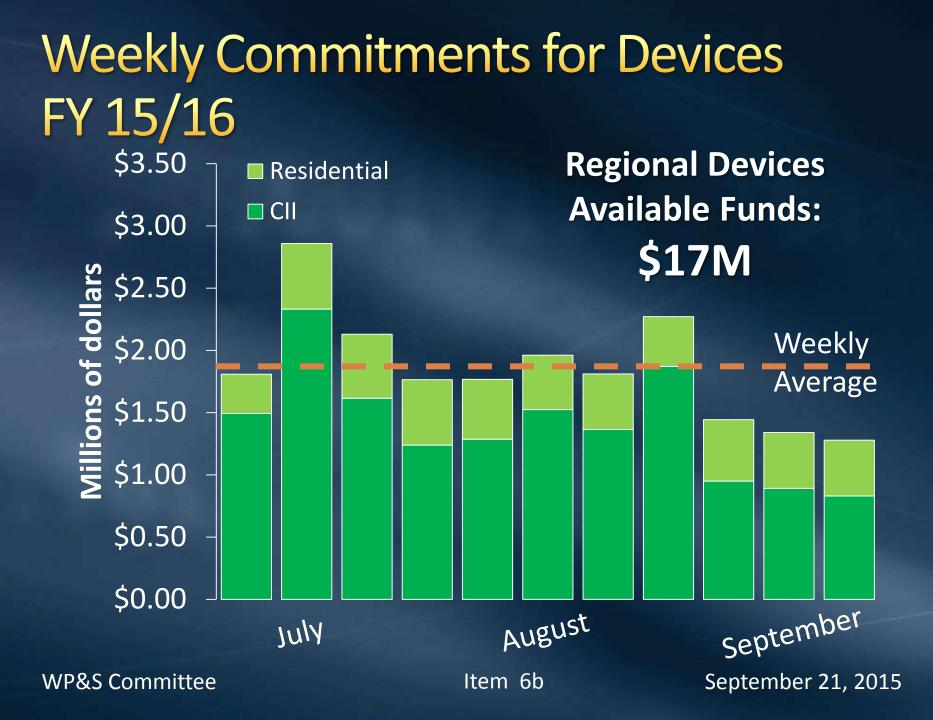
Paid FY13/14

Paid FY14/15

WP&S Committee

Item 6b

Device Rebates (FY 15/16)



Electric Gas Industries Association (EGIA) Contract

Rebate Vendor Selected through Competitive Process

- EGIA selected through a competitive process (RFP #995)
- EGIA was recommended by a panel
- EGIA was approved by the Board (Board Letter 8-4 of 5/8/2012)
- 5 year agreement thru June 30, 2017
 - New RFP Process in 2016

WP&S Committee

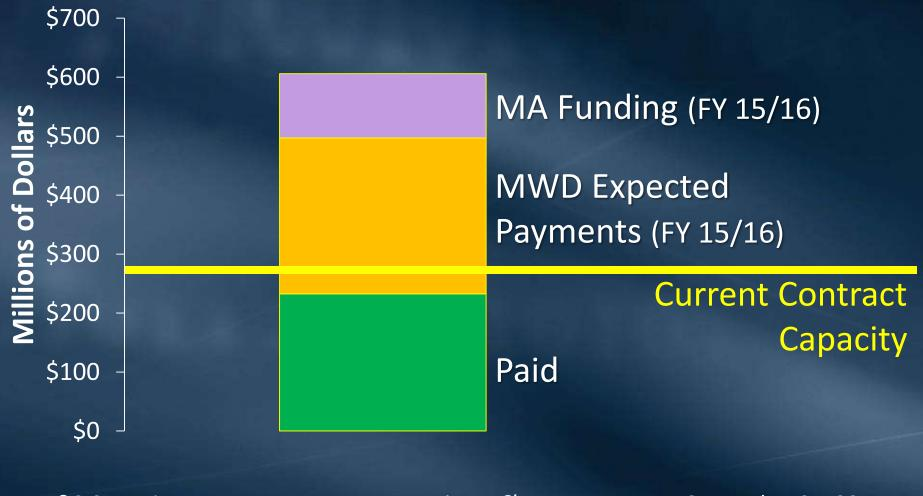
Item 6b

EGIA Administer Rebates

Types of Rebates

- Commercial, residential, and turf removal
- Sources of Funding
 - Metropolitan, member agencies, grant, administrative
- Maximum authorized contract capacity of \$290M

EGIA Contract Capacity



WP&S Committee

Item 6b

Next Steps

Next Steps

 MWD staff will continue to process queue (~\$300M)

- Maintaining a turf removal waiting list
- Monitoring the drop out rate
- Monitoring devices activity

Coming back to request increase in contract capacity with EGIA

