#### Engineering and Operations Committee Item #6a

Subject: CIP Quarterly Report

Purpose: To provide a progress update for the Fiscal Year 2012/13 Capital

Investment Plan.

Engineering and Operations Committee Item #6a

Summary:

The Fiscal Year 2012/13 Capital Investment Plan has estimated expenditures of \$257 million spread over more than 350 projects. Over half of the projected costs are for Infrastructure Reliability projects, and almost 40 percent are for water quality projects. All projects are within budget.

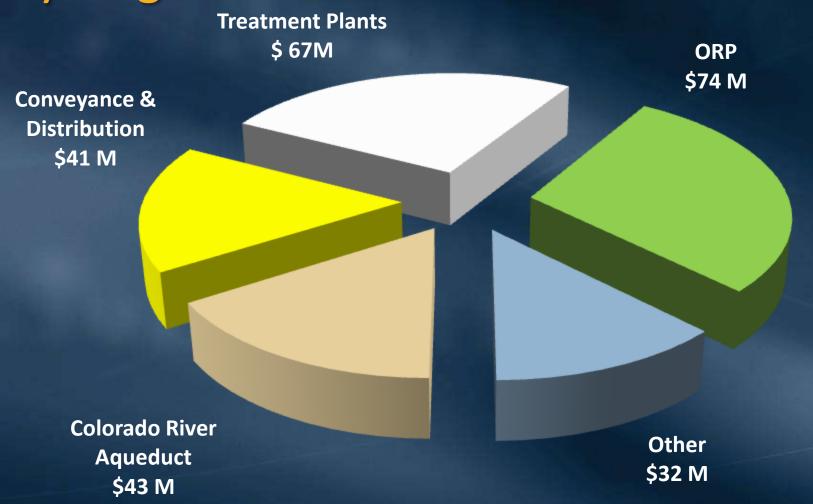
The CIP continues to reflect project timing adjustments based on projected service demands and other factors. A variance of \$105 M (below the estimate) is projected for FY 2012/13.



# Capital Investment Plan Quarterly Report Fiscal Year 2012/13

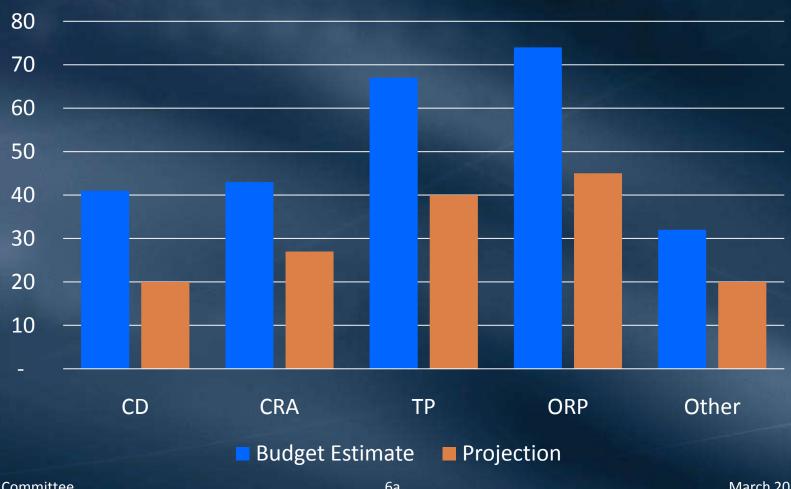
Engineering & Operations Committee Item 6a
March 11, 2013

#### FY 2012/13 Capital Investment Plan 1 – Year Estimate = \$257 Million by Programs



#### FY 2012/13 Capital Investment Plan

Estimate = \$257 Million Projection = \$152 Million



# CIP Variances – FY 2012/13

		Savings	IIIN	ning
Sc	chedule/Scope Adjustments		\$ 5	52 M
Lc	w Bid (Weymouth ORP)	\$ 30 M		
Lc	w Bids (6 contracts)	\$ 11 M		
● De	elayed Contractor Invoices		\$	9 M
Ea	arly Completion (14 projects)		\$	3 M

**Total** 

\$ 105 M

#### CIP FY 2012/13 - Top 10 Projects

2012/13

	В	udget
Weymouth ORP	\$	52.6 M
Diemer ORP	\$	15.5 M
La Verne Shops Upgrades	\$	12.7 M
PCCP Rehabilitation (mult. projects)	\$	5.8 M
Yorba Linda Power Plant	\$	4.7 M
Weymouth Electrical Upgrades	\$	4.2 M
<b>CRA Copper Basin Outlet/Sluiceway</b>	\$	4.0 M
CRA High Voltage Switches	\$	3.6 M
<b>CUF Chlorine Containment</b>	\$	<b>2.9 M</b>
Eagle Rock/Puddingstone Gates	\$	2.8 M

## CRA Project Location Map



#### **Project Location Map**



# Weymouth ORP

Appropriated Amount	% Complete (December 2012)	Budget Status
\$130,335,500	9%	Within budget



# Diemer ORP


Appropriated Amount	% Complete (December 2012)	Budget Status
\$228,845,500	99%	Within budget



#### La Verne Coating Shop Upgrades

Appropriated Amount	% Complete (December 2012)	Budget Status
\$9,237,700	95%	Within budget





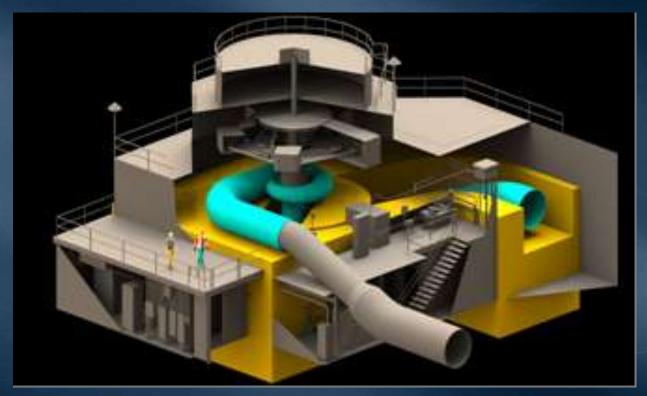
# PCCP Rehabilitation

Appropriated Amount	% Complete (December 2012)	Budget Status
\$14,550,000	40%	Within budget



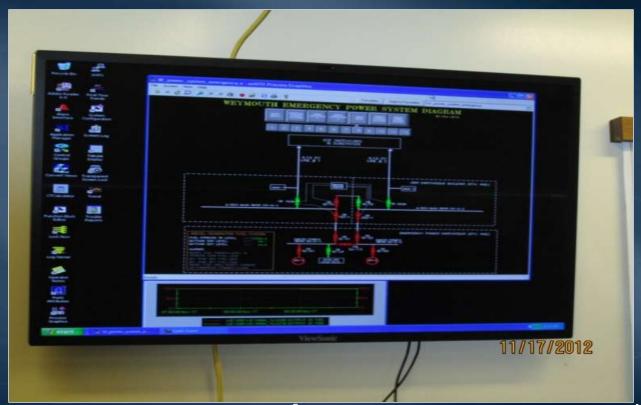
#### Yorba Linda Power Plant

Appropriated Amount	% Complete (December 2012)	Budget Status
\$8,441,100	70% (final design)	Within budget



## Weymouth Electrical Upgrades

Appropriated Amount	% Complete (December 2012)	Budget Status
\$37,781,000	98%	Within budget



## CRA Copper Basin Outlet

Appropriated Amount	% Complete (December 2012)	Budget Status
\$6,916,000	22%	Within budget



#### **CRA High Voltage Switches**

Appropriated Amount	% Complete (December 2012)	Budget Status
\$8,284,800	62%	Within budget



#### **CUF Chlorine Containment**

Appropriated Amount	% Complete (December 2012)	Budget Status
\$4,970,000	99% (final design)	Within budget



#### Eagle Rock & Puddingstone Gates

Appropriated Amount	% Complete (December 2012)	Budget Status
\$4,684,800	70%	Within budget





## Summary

- Over 350 projects underway
- Currently 32 construction /procurement contracts
- Completed 12 contracts; 17 million
- Evaluating opportunities for increased consultant utilization
- Maintain focus on reliability, safety, & regulatory driven projects

