

August 1, 1997

To:

Board of Directors (Engineering and Operations Committee--Information)

General Manager

Submitted by: Chief Engineer

Subject:

Quarterly Project Status Report for the Eastside Reservoir Project - April

through June 1997

#### RECOMMENDATION

For information only.

#### **EXECUTIVE SUMMARY**

The sixteenth quarterly Project Status Report for the Eastside Reservoir Project is provided as an Executive Summary, highlighting significant items of progress during the quarter ending June 1997 and the current cost and schedule status of the project. Project details are available in the monthly Status Reports.

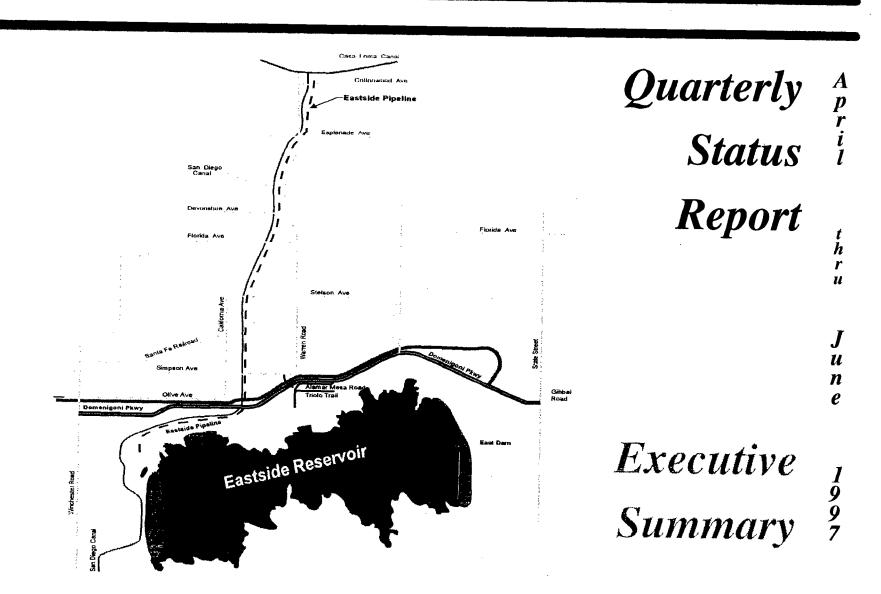
A highlight of progress this quarter included a bid opening for the Pressure-Control Structure. Remaining contracts to be awarded are the Secondary Inlet. North Rim Remediation, and the Recreational facilities contracts.

The West Dam, Saddle Dam, and Forebay contract with Atkinson-Washington-Zachry(AWZ) achieved 8 percent progress this quarter for a total of 43 percent completion. The East Dam contract with Kiewit-Granite achieved a 15 percent increase this quarter for a total of 34 percent completion. Work on the Kiewit-Granite contract is proceeding ahead of schedule. Planned completion for both of these contracts remains at August 1999. The P-1 Pressure Tunnel contract with AWZ achieved 21 percent progress this quarter for a total of 34 percent completion. The P-1 Pumping Plant contract with Advanco Constructors mobilized and achieved 4 percent progress for the quarter. The I/O Tower contract, with AWZ mobilized during the quarter, achieved 1 percent progress. Bids for the Pressure-Control Structure were

opened in April. Notice to proceed for this facility is expected to be issued at the end of the next quarter. Design of the Secondary Inlet continues with a projected 100 percent completion by September. Design for the North Rim Remediation is ongoing. The 60 percent design phase was completed this quarter, and 100 percent completion is scheduled in July. Advertising is scheduled for the end of August.



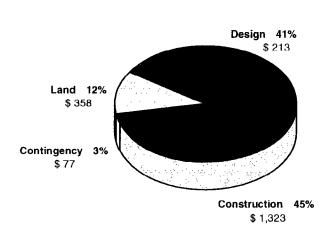
# Eastside Reservoir Project



# Project Overview

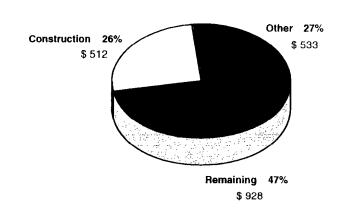
#### **Project Budget**

(in millions)

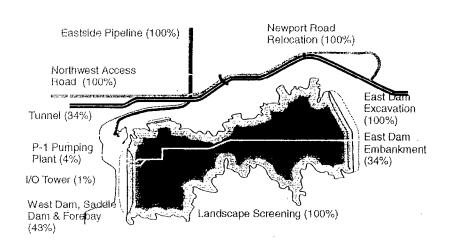


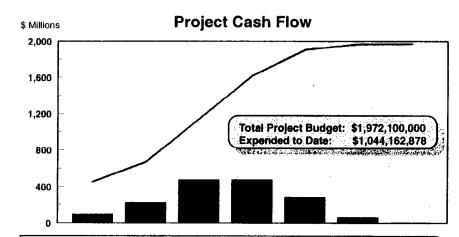
#### **Project Expenditures**

(in millions)



#### **Progress Summary**

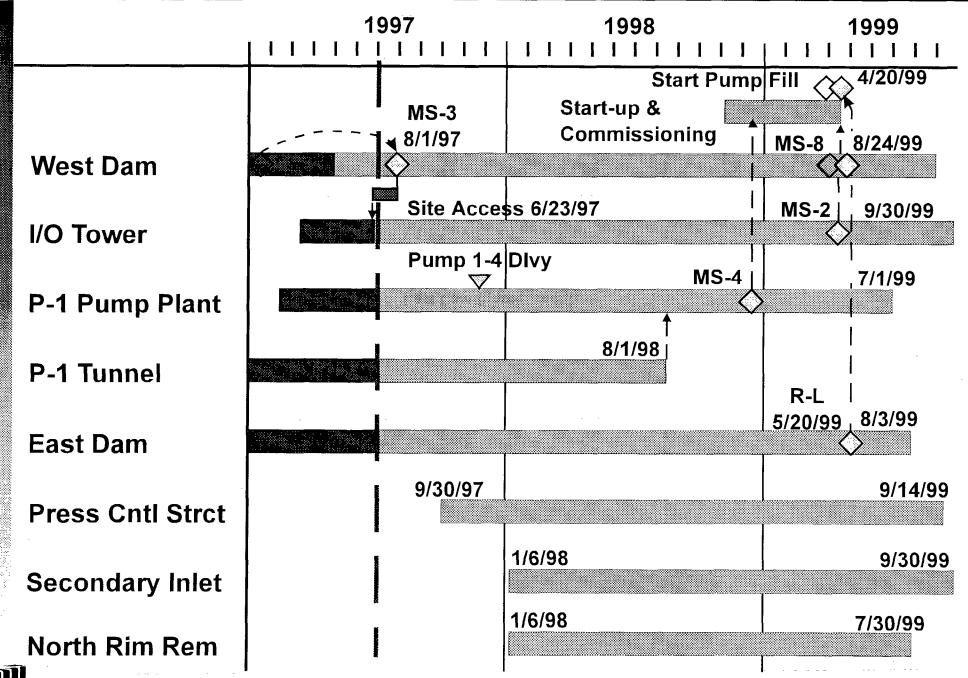




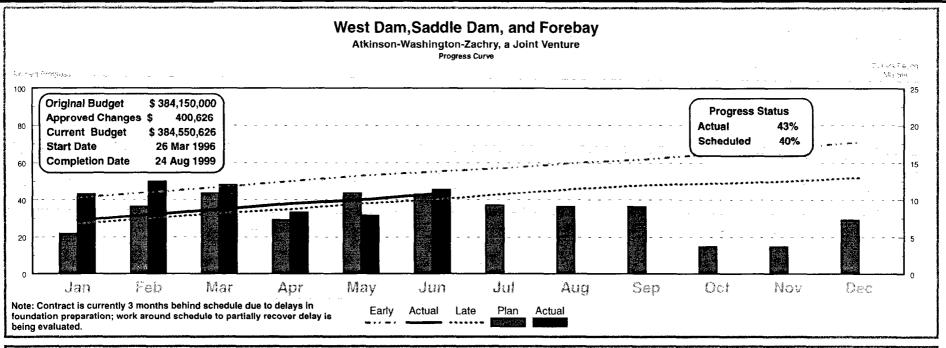
,	kctual - Jun 95	Actual - Jun 96	96/97	97/98	98/99	99/00	00/01
Increment	93.2	217.6	475.0	476.0	284.0	62.7	2.2
Cumulative—	454.6	672.2	1,147.2	1,623.2	1,907.2	1,969.9	1,972.1

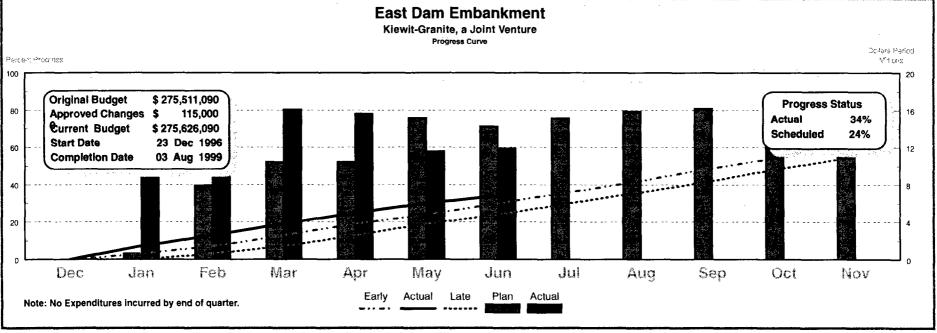


## **Construction Schedule**



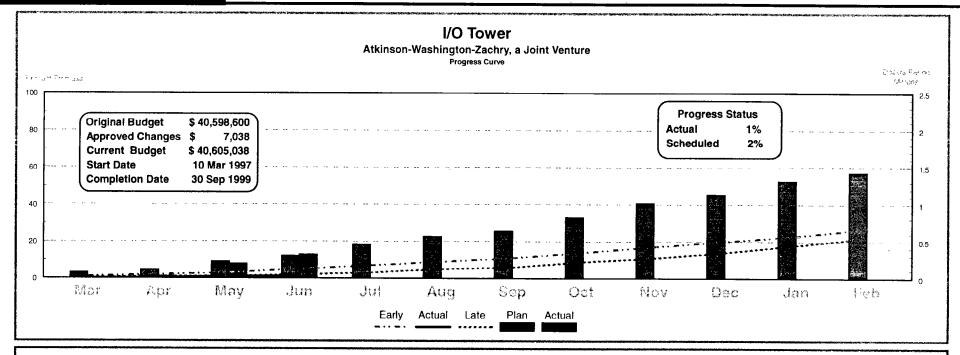
## Construction

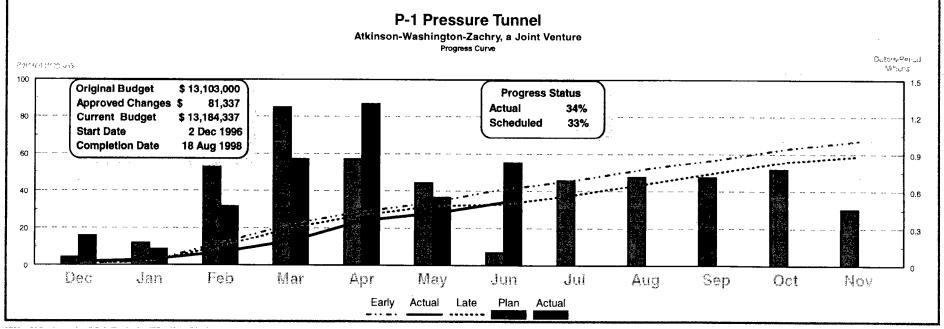




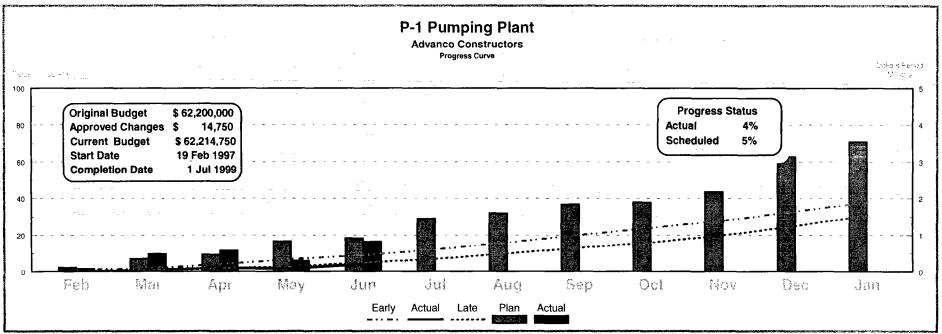


# Construction

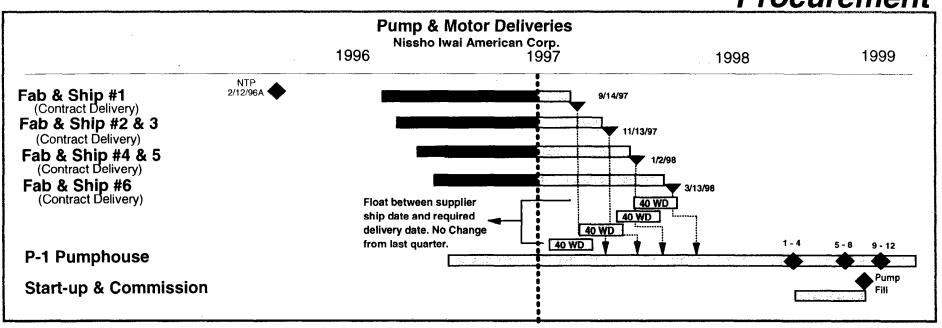




## Construction

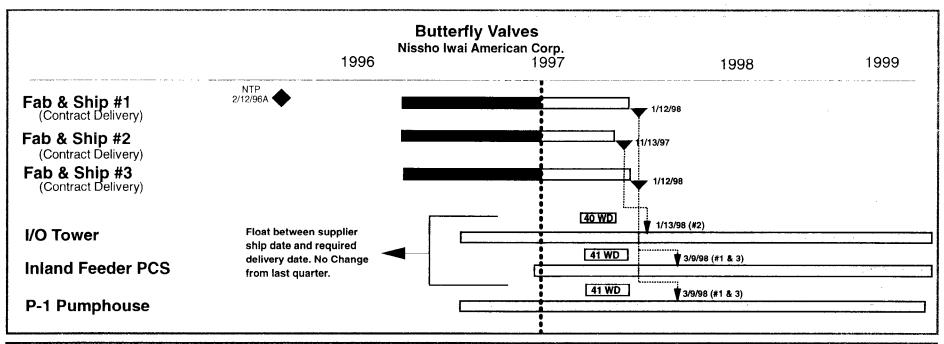


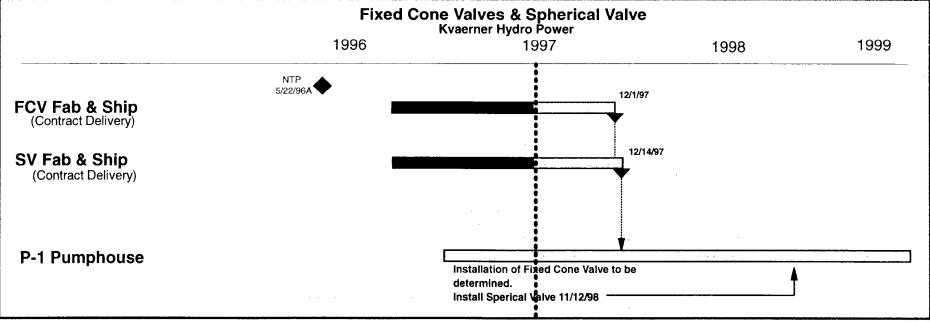
## **Procurement**



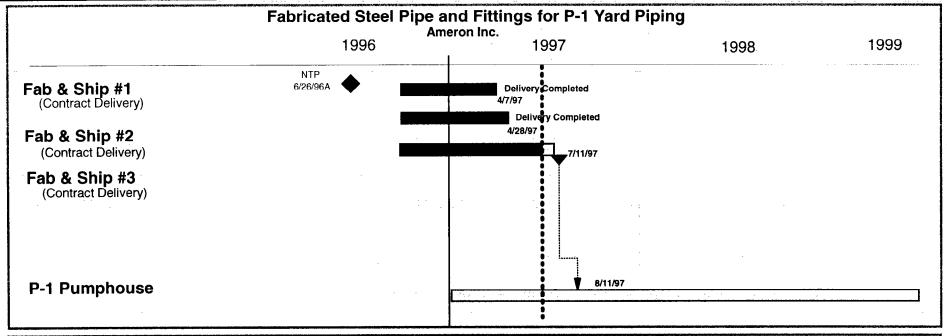


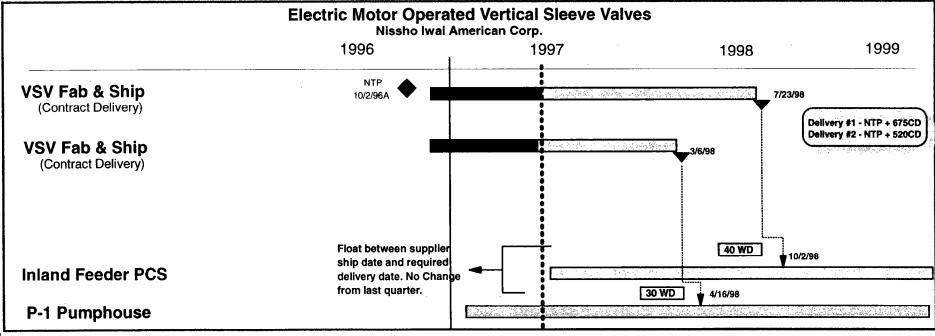
### **Procurement**





## **Procurement**







# **Upcoming Construction Packages**

DESCRIPTION	ADVERTISE	CONSTR. NTP	COMMENTS
Inland Feeder Pressure Control Structure	02/12/97	09/30/97	Bid opening on 04/15/97.
Secondary Inlet	09/02/97	01/05/98	100% design to complete on 09/01/97.
Signal Spillway	n/a	n/a	100% design to complete on 08/11/97. Construction to be added to an existing contract
Recreation	08/04/97	05/04/98	100 scale conceptual drawings are complete. Preliminary work scopes for each package are nearing completion. Will present the physical, business, and management plans to the Board next quarter, after which advertisement and selection of design and concession firms will commence.
North Rim Remediation	08/28/97	12/30/97	100% design to complete on 07/31/97.

# **Completed Construction Contracts**

(Finish Dates)



# MBE / WBE & The Community

# **MBE / WBE Participation**

% I		cipation ined	% CONTRACT FUNDS			
CONTRACT	WBE *	MBE *	EXPENDED	COMMENTS		
West Dam, Saddle Dam & Forebay	59.1%	32.1%	41.0%	Additional MBE work (rebar and instrumentation) towards end of contract.		
P-1 Pressure Tunnel	36.2%	56.1%	36.0%			
East Dam Embankment	20.3%	11.9%	34.0%			
P-1 Pumphouse	0.5%	0.4%	3.8%	Project NTP on 2/14/97, minimal payments to date due to recent start of construction.		
I/O Tower	0.0%	0.0%	7.0%	Project NTP on 3/7/97, no payments yet.		
Landscape Screening @ Domenigoni Parkway	67.3%	48.2%	93.0%			
Southern California Associates (CM)	62.5%	82.2%	54.5%			

<sup>\*</sup> Subcontractor Percent of Goal Complete

# **Community Relations**

		NUMBER		
	ATTENDEES	OF EVENTS		CALLERS
Public Affairs			Toll-free Telephone Line	450
Inspection Trips	_	19	Brochures Requested	14
Tours / Events	770	29	Added To Mailing List	9
			Construction Information	149
Speakers Bureau	1110	30	Project Description	88
			Construction Program	77
<b>Government Relations</b>			Recreation	78
Presentations	130	3	Specific Info Requests	32
Helicopter Tours		4	Archaeology	9
_			Multi-Species Reserve	9
Visitor Center	12,490	_	·	




CASES Total: 267

Open: 96 Closed: 171

#### **Total Claims**

through June 30, 1997

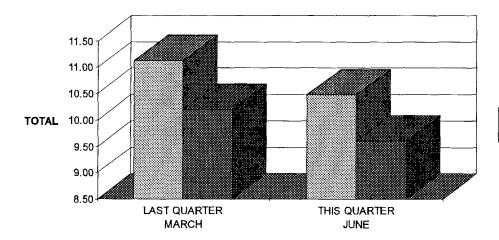


#### **Claims Costs Through June 1997**

TOTAL PAID CLOSED CASES	Mar. 1997 \$165,277	Jun. 1997 \$188,962	
AVERAGE PER CASE	\$1,281	\$1,105	*
TOTAL PAID OPEN CASES	\$605,243	\$881,419	<b>6</b> *
AVERAGE PER CASE	\$7,205	\$9,181	

<sup>\*</sup> California Workers' Compensation Institute 4/23/96 report indicates an average cost for closed claims was \$4835 in 1993.

#### **Total Incident Rates**





<sup>\*\*</sup> Ongoing cases for medical disability.